

LT-4200S GMDSS SATELLITE **COMMUNICATIONS SYSTEM IRIDIUM CERTUS® 200 MARITIME**

designed and built for the demanding and rough environment at sea



IRIDIUM GMDSS

The LT-4200S GMDSS System is an Iridium satcom product supporting all GMDSS requirements for SOLAS vessels with 100% global coverage. The LT-4200S GMDSS System is fully compliant and tested towards the new GMDSS standard IEC 61097-16 (2019). The LT-4200S GMDSS System is MED / Wheelmark approved.

LT-4200S GMDSS IN SHORT

The LT-4200S GMDSS System is small and compact. No requirements for either message terminal or printer. The LT-4200S GMDSS System offers the Iridium GMDSS services, High quality Voice (3 channels), and IP Data. The built-in GNSS/GPS receiver supports tracking functionality and can output NMEA 0183 position data. The LT-4200S GMDSS System can interface to external BAM and ECDIS systems. The Antenna Unit can be installed up to 150 meters from the Control Unit.

- 100% global coverage
- Distress Alert & Distress Call
- Maritime Safety Information (MSI)
- BAM & ECDIS interface
- 3 X Voice Channels (high-quality)
- IP-data: Up to 176 kbps (up/down)
- IP-data management (configuration of outgoing firewall, port forwarding, etc.)
- Up to 150 m antenna cable

PRODUCT DESCRIPTION



The standard LT-4200S GMDSS System is offered in a version that includes control unit & bracket mount, handset & cradle, antenna unit & power cable.

The standard version fulfills all the GMDSS basic requirements. Additional services like SSAS, GMDSS Alarm Panels and printer, will require the LT-3140S Interface Unit.

INTERFACE UNIT

The LT-3140S Interface Unit supports:

- 3 x LT-3150S Alarm Panel
- 1 x LT-3160S Printer Adapter
- 3 x SSAS Alert button (coloured red)
- 1 x SSAS Test button (coloured green)
- 2 x RS-422 (BAM / MSI / GNSS)
- 4 x Ethernet (LT-4210S CU, PC, future use)









Installation Wizard

The installation and setup of the LT-4200S GMDSS system has been made user-friendly by adding an Installation Wizard that will guide you through the initial configuration and activation of the system on the Iridium GMDSS System (IGS).

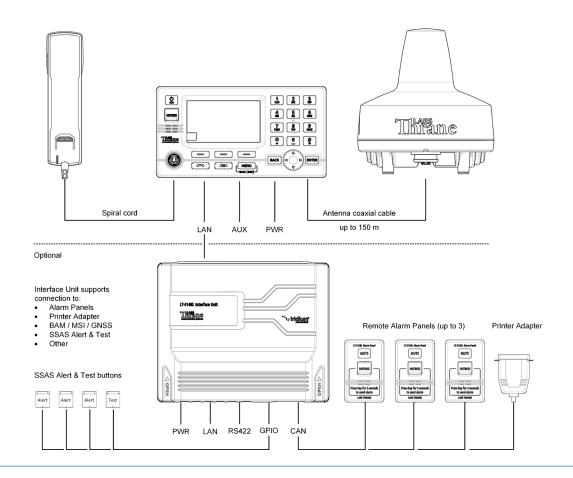
Activating Distress

Distress Alert can be activated by pushing the DISTRESS button on the front of the control unit. A Distress Alert message will be sent to the Iridium GMDSS System (IGS) and immediately forwarded to the Rescue Coordination Center (RCC).

Distress Call

The LT-4200S GMDSS System is supporting both Safety Calling (priority) and General Calling (non-priority). The terminal can be configured to automatically setup a Safety Voice call (priority: Distress) to the RCC, if the DISTRESS button has been activated.

SYSTEM CONFIGURATION



SPECIFICATIONS

LT-4200S GMDSS SATELLITE COMMUNICATIONS SYSTEM

Certification & standards Maritime CE, FCC, ISED, RCM, RED, MED (Wheelmark),

MER, RoHS 2, Iridium®

Vibration, operational IEC 60945

Vibration, shock Half sine 20 g/11 ms
Compass Safe Distance, std. 0.3 - 1.4 m (1.0 - 4.6 ft)
Compass Safe Distance, steer. 0.3 - 0.9 m (1.0 - 3.0 ft)

Power consumption: Transmit, max 164 W Power consumption: Receive 34 W

LT-4210S Control Unit

Weight 0.67 kg (1.48 lbs)

Dimensions 224.0 x 120.0 x 70.0 mm (8.82 x 4.72 x 2.76 in)

Temperature, operational -15°C to $+55^{\circ}\text{C}$ ($+5^{\circ}\text{F}$ to $+131^{\circ}\text{F}$)

IP rating, dust and water IP32

Interfaces Ethernet, auxiliary, DC input, chassis ground

Antenna Unit (N conn.), handset, SIM card

Input power 24 VDC (8 A)

LT-3120 Handset Unit

Weight (handset + wire) 0.30 kg (0.66 lbs)

Dimensions 52.8 x 208.8 x 38.2 mm (2.08 x 8.22 x 1.50 in)

Temperature, operational -15°C to +55°C (+5°F to +131°F)

IP rating, dust and water IP32

LT-4230 Antenna Unit

Weight 3.70 kg (8.16 lbs)

Dimensions $238.7 \times \emptyset$ 224.6 mm (9.40 × \emptyset 8.84 in) Temperature, operational $-40^{\circ}\text{C to} +55^{\circ}\text{C }(-40^{\circ}\text{F to} +131^{\circ}\text{F})$

IP rating, dust and water IP67

Interfaces Control Unit (N conn.)

Antenna communication cable Coaxial cable, up to 150 m (500 ft)

LT-3140S Interface Unit

Weight 0.71 kg (1.57 lbs)

Temperature, operational $-15^{\circ}\text{C to} +55^{\circ}\text{C (+5^{\circ}F to} +131^{\circ}\text{F)}$

IP rating, dust and water IP20

Interface 4 x Ethernet, 2 x RS-422, 4 x GPIO, 4 x CAN, DC input,


chassis ground

Input Voltage 24 VDC (0.4 A)

LT-3150S Alarm Panel

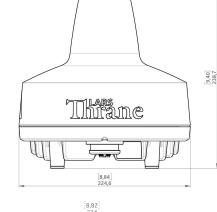
Weight (incl. 25m cable) 0.07 kg (0.15 lbs) / 1.29 (2.84 lbs) Temperature, operational $-15^{\circ}\text{C to} + 55^{\circ}\text{C (+5^{\circ}\text{F to}} + 131^{\circ}\text{F})$

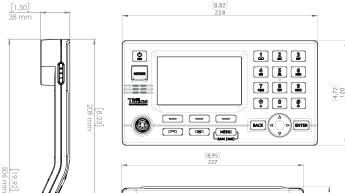
IP rating, dust and water IP30 Interface CAN Warranty 2 year

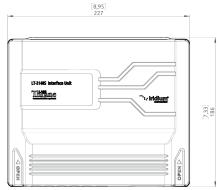


 Power Cable, 3m
 P/N: 91-102118

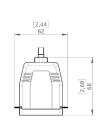
 User & Installation Manual
 P/N: 95-104746











ACCESSORIES

Flush Mount, Control Unit P/N: 91-100772

Pole Mount (2.0" pipe, Ø53.0mm, A4 Stainless), P/N: 91-102967

Antenna Unit

Auxiliary Cable, 3m P/N: 91-100768

Coaxial Cable Ø10.3mm (up to 150m)

Crimping Tool for Coaxial Cable Ø10.3mm



Lars Thrane A/S Skovlytoften 33 DK-2840 Holte Denmark

Phone: +45 88 30 10 00 Fax: +45 88 30 10 09

Email: sales@thrane.eu

CVR DK-36042443 www.thrane.eu